

info@riverside-furniture.com email:

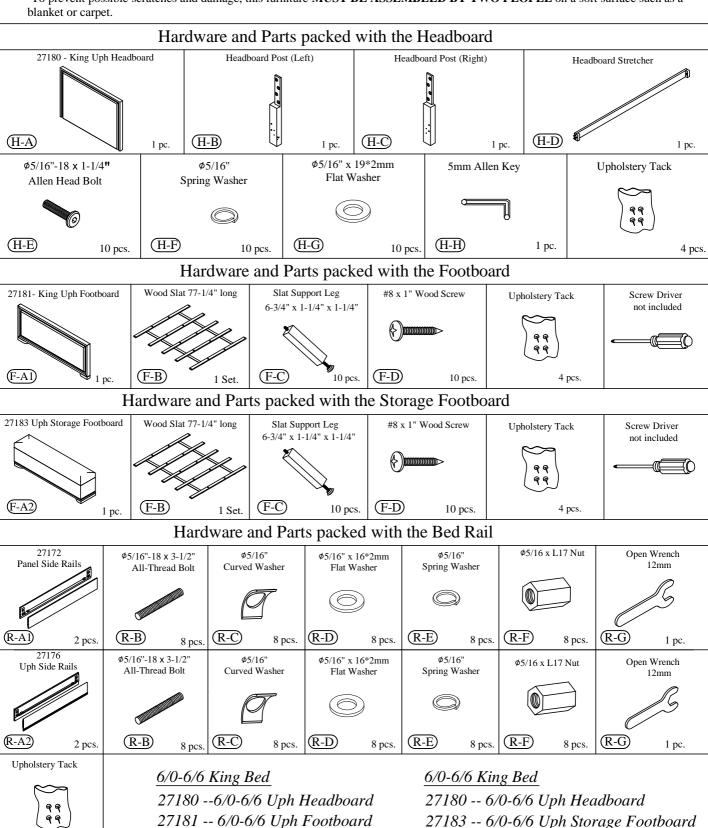
LYDIA **Bedroom** Assembly Instructions

Page 1 of 6

Made in Viet Nam King Uph Bed

27176 -- 5/0-6/6 Storage Bed Rails

- Be sure to check all packing material carefully for small parts, which may have come loose inside the carton during shipment.
- To prevent possible scratches and damage, this furniture MUST BE ASSEMBLED BY TWO PEOPLE on a soft surface such as a



27172 -- 5/0-6/6 Panel Side Rails

4 pcs.

email: <u>info@riverside-furniture.com</u>

LYDIA
Bedroom
Assembly Instructions

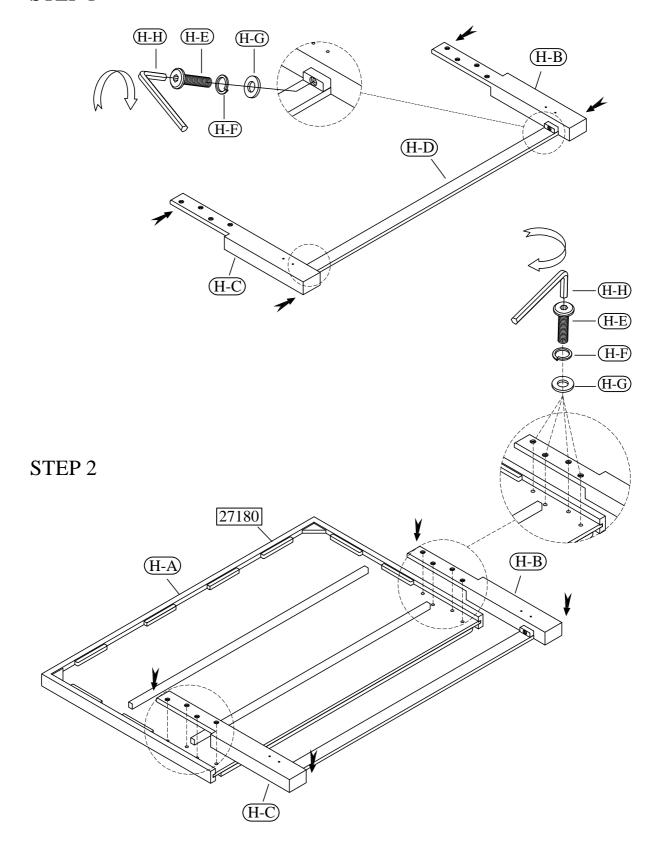
Page 2 of 6

Made in Viet Nam King Uph Bed

King Bed

27180 --6/0-6/6 Uph Headboard

STEP 1



email: <u>info@riverside-furniture.com</u>

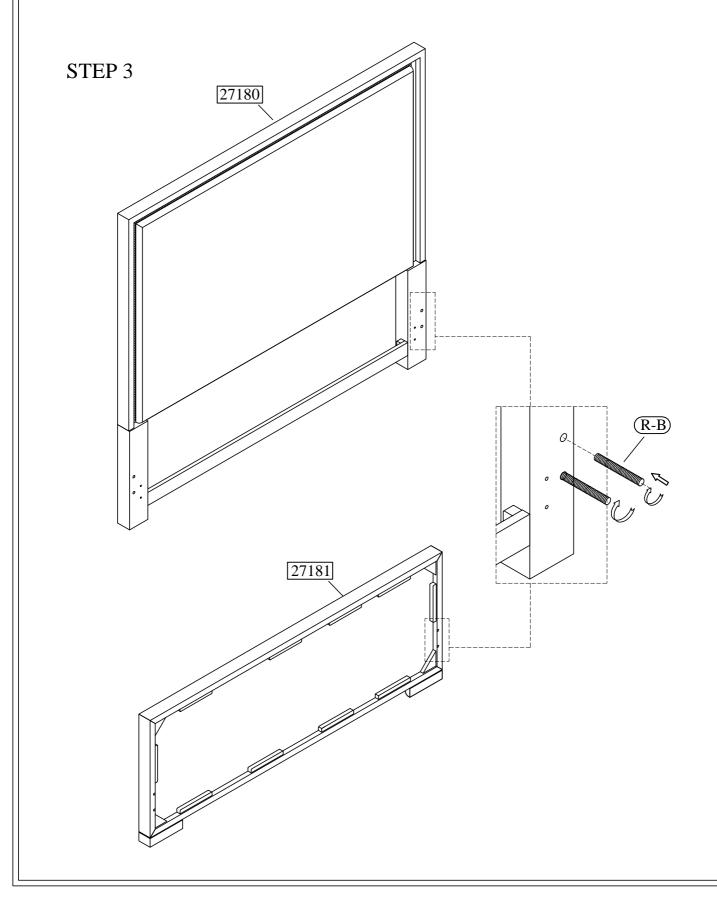
LYDIA
Bedroom
Assembly Instructions

Page 3 of 6

Made in Viet Nam King Uph Bed

King Bed

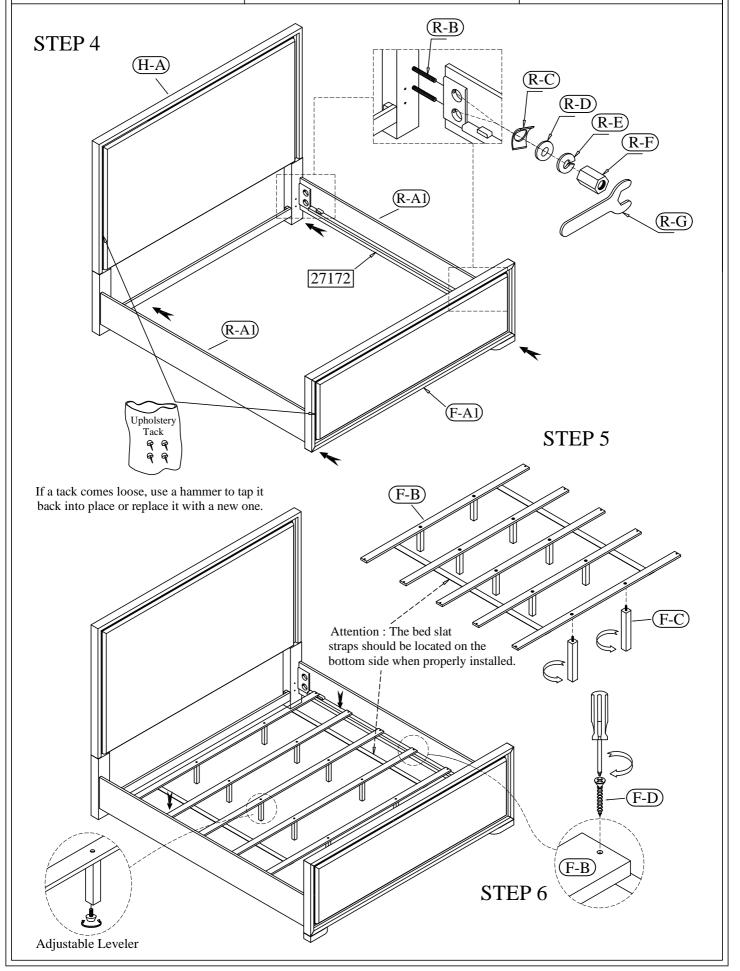
27180 --6/0-6/6 Uph Headboard 27181 -- 6/0-6/6 Uph Footboard



LYDIA Bedroom Page 4 of 6

Made in Viet Nam King Uph Bed

Assembly Instructions email: <u>info@riverside-furniture.com</u>



Bedroom Assembly Instructions

LYDIA

Page 5 of 6

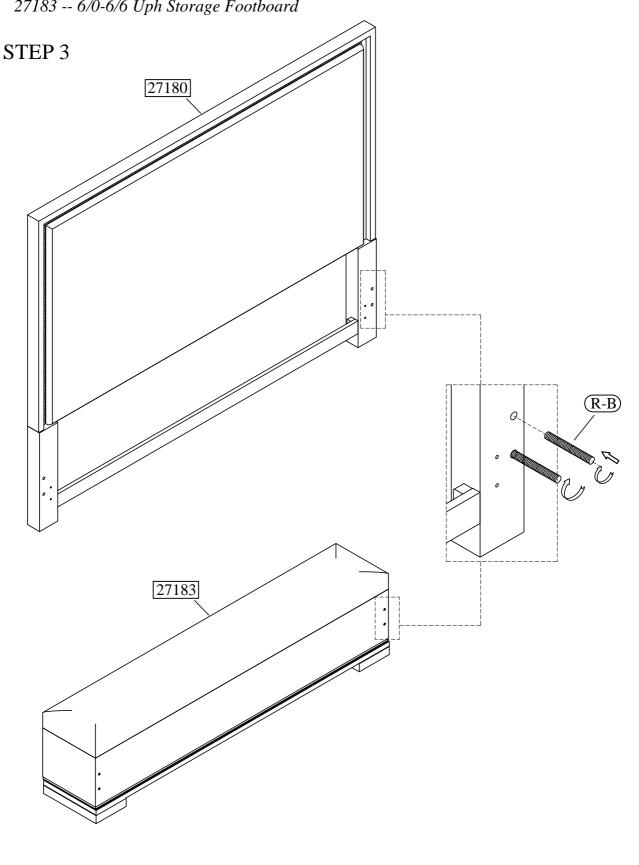
Made in Viet Nam King Uph Storage Bed

email: info@riverside-furniture.com

6/0-6/6 King Bed

27180 -- 6/0-6/6 Uph Headboard

27183 -- 6/0-6/6 Uph Storage Footboard





email: <u>info@riverside-furniture.com</u>

LYDIA Bedroom Assembly Instructions

Page 6 of 6

Made in Viet Nam
King Uph Storage Bed

